Heriot-Watt University, Edinburgh

Business applications of survival models

Stephen Richards 18^{th} March 2015



Copyright (c) Longevitas Ltd. All rights reserved. Electronic versions of related papers and presentations can be found at www.longevitas.co.uk

Contents

- 1. About the speaker
- 2. Survival models
- 3. Actuarial exceptionalism data
- 4. Actuarial exceptionalism models
- 5. Conclusions

1. About the speaker

1. About the speaker

- Graduated twice from Heriot-Watt: 1990 (BSc) and 2012 (PhD).
- Independent consultant on longevity risk since 2005.
- Founded longevity-related analytics businesses in 2006:



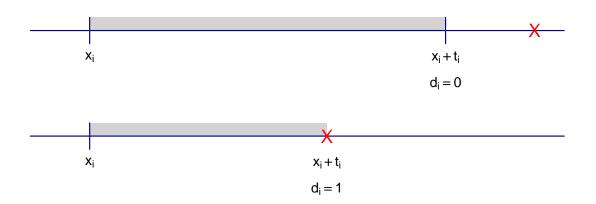
mortalityrating.com

• Joint venture with Heriot-Watt in 2009:



Slide 4

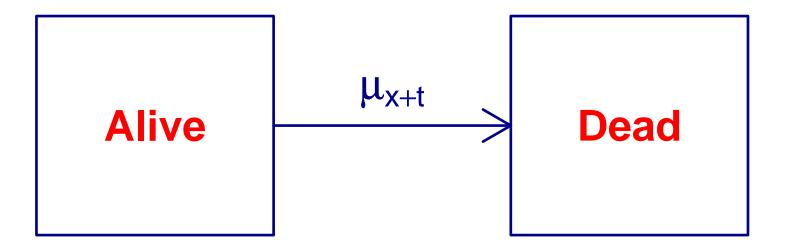
- Longitudinal study.
- Life enters observation aged x_i and is observed for time t_i .
- Binary indicator, d_i , tells you if life is alive at age $x_i + t_i$.



Time observed, t_i , is shown in grey, while deaths are marked \times .

- Time observed, t_i , is waiting time (central exposed-to-risk to actuaries).
- d_i is the event indicator.
- t_i and d_i not independent, so considered as a pair $\{t_i, d_i\}$.
- Not all lives are dead, so survival times are *right-censored*.
- Lives enter at age $x_i > 0$, so data is also *left-truncated*.

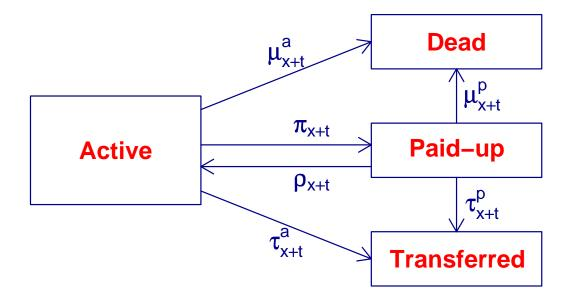
- Survival models are ideal for actuarial work Richards (2008, 2012).
- A portfolio of risks is like a medical study with continuous recruitment.
- Rapid uptake of survival-modelling techniques in actuarial work.
- Foundation of our main business line!



Source: Longevitas Ltd.

Slide 8

2. Persistency model for personal pensions



Source: Longevitas Ltd.

Slide 9

3. Actuarial exceptionalism — data

3. Actuarial exceptionalism — data

- Actuaries have specific modelling requirements...
 - ...which are not always shared with other users of survival models.
- Main differences lie with (i) data preparation and (ii) model structure.

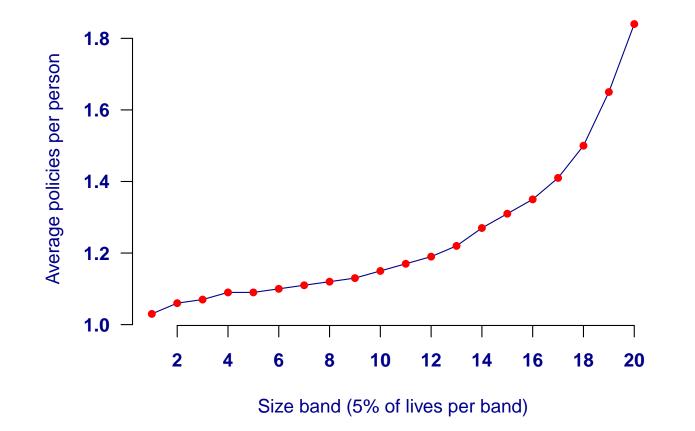
3. Data preparation for non-actuaries

- Data is usually collected on lives.
- Can often model straight after validation.

3. Data preparation for actuaries

- Data is *benefit* or *policy-oriented*.
- People have multiple policies.
- Need to ensure independence assumption.
- Need to find n independent lives behind p dependent policies $(p \ge n)$.
- \rightarrow Actuaries need a process of *deduplication*.

More details on deduplication can be found at www.longevitas.co.uk.



Source: Richards and Currie (2009).

Slide 14

3. Deduplication challenges

Problem: client identifier not always reliable or unique.

Solution: use combination key made up from reliable fields, e.g.

- Date of birth
- Gender
- Surname
- First initial
- Postcode

3. What's in a name?

Problem: teleserviced data contains mis-spellings of same surname, e.g.

- Ritchie
- Richie
- Richey

Solution: use metaphone encoding of names.

3. What's in a name?

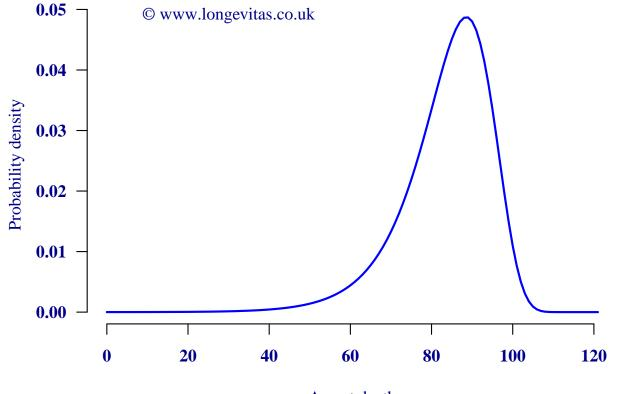
Problem: metaphone structured for Anglo-Saxon names. What about:

- Muhammed
- Muhammad
- Mohammed?

Solution: use double metaphone encoding of Philips (1990).

4. Actuarial exceptionalism — models

4. Lifetime distribution

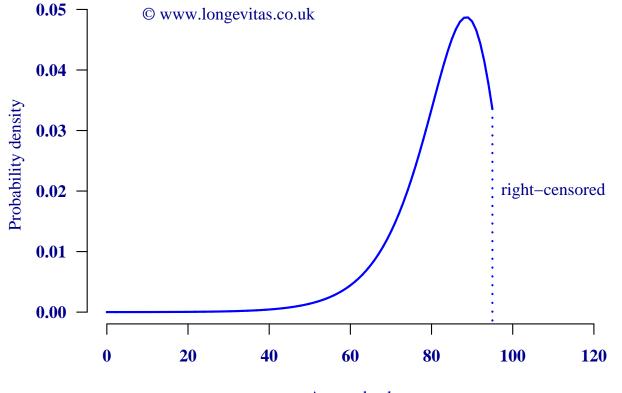


Age at death

Source: Longevitas Ltd.

Slide 19

4. Lifetime distribution

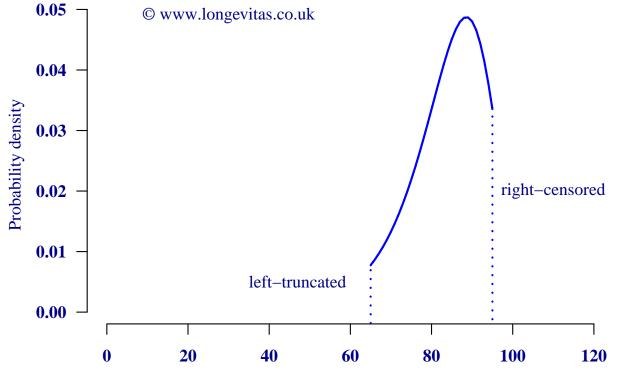


Age at death

Source: Longevitas Ltd.

Slide 20

4. Lifetime distribution



Age at death

Source: Longevitas Ltd.

Slide 21

4. Model structure for non-actuaries

- Survival models in medical trials usually deal with observation times.
- Left-truncation is a relatively uncommon problem for non-actuaries.
- \rightarrow Standard software has few options for left-truncated data.

4. Model structure for actuaries

- In contrast, policyholders enter well into their adult life.
- Actuarial data is therefore almost always left-truncated.
- \rightarrow Often need purpose-built software for this.

5. Conclusions

Slide 24

5. Conclusions

- Survival models are a natural fit to life-office or pension-scheme data.
- Portfolios are like medical trials with continuous recruitment.
- Actuarial data has specific requirements not common elsewhere.
- Bespoke software is typically needed for actuarial work.



References

PHILIPS, L. **1990** Hanging on the metaphone, Computer Language, 1990, **7** (12), 39–43

RICHARDS, S. J. **2008** Applying survival models to pensioner mortality data, British Actuarial Journal **14**

RICHARDS, S. J. AND CURRIE, I. D. **2009** Assessing longevity risk and annuity pricing with the Lee-Carter model, Faculty of Actuaries Sessional Meeting Paper, February 2009

RICHARDS, S. J. **2012** A handbook of parametric survival models for actuarial use, Scandinavian Actuarial Journal, 2012 (4), pages 233–257.

